



Adlabs Entertainment Limited

Investor Presentation - July 2016

Safe Harbour



This presentation and the accompanying slides (the "Presentation"), which have been prepared by Adlabs Entertainment Limited (the "Company"), have been prepared solely for information purposes and do not constitute any offer, recommendation or invitation to purchase or subscribe for any securities, and shall not form the basis or be relied on in connection with any contract or binding commitment whatsoever. No offering of securities of the Company will be made except by means of a statutory offering document containing detailed information about the Company.

This Presentation has been prepared by the Company based on information and data which the Company considers reliable, but the Company makes no representation or warranty, express or implied, whatsoever, and no reliance shall be placed on, the truth, accuracy, completeness, fairness and reasonableness of the contents of this Presentation. This Presentation may not be all inclusive and may not contain all of the information that you may consider material. Any liability in respect of the contents of, or any omission from, this Presentation is expressly excluded.

This presentation contains certain forward looking statements concerning the Company's future business prospects and business profitability, which are subject to a number of risks and uncertainties and the actual results could materially differ from those in such forward looking statements. The risks and uncertainties relating to these statements include, but are not limited to, risks and uncertainties regarding fluctuations in earnings, our ability to manage growth, competition (both domestic and international), economic growth in India and abroad, ability to attract and retain highly skilled professionals, time and cost over runs on contracts, our ability to manage our international operations, government policies and actions regulations, interest and other fiscal costs generally prevailing in the economy. The company does not undertake to make any announcement in case any of these forward looking statements become materially incorrect in future or update any forward looking statements made from time to time by or on behalf of the company.







First and Only Global Scale Theme **Destination in India**



2013: Theme Park

All-weather theme park spread over **132** acres with **25** rides and attractions targeted at visitors of all age groups with an estimated daily capacity of **15,000** guest

2015: Novotel Imagica

287 keys family hotel to be managed under the name "Novotel Imagica Khopoli"

116 keys (Phase I) opened to public on 16th Sept 2015

2014: Water Park

A Mykonos theme based water park with **14** water slides and wave pools with an estimated daily capacity of 5,450 guest



2016: Snow Park *India's Largest* Snow Park with *100%* natural snow



International Theme Concept...



Imagica has sourced rides from Leading Global OEM's & Designers...





















...these OEMs have built marquee Attractions at "best of the Global Parks"



Hulk Roller Coaster Islands of Adventure Universal Studios Orlando



Soaring Over California Disney World, USA



Space Mountain Disneyland



Haunted Mansion Magic kingdom Disneyland



Simpson Universal Studios Orlando



Dumbo, Magic Kingdom Disneyland



Buzz light year Magic Kingdom Disneyland Orlando



Bubble Show, Macau



Dinosaur Flume Ride Universal Studios Orlando



Pirates Magic kingdom, Disneyland



Poseidon's Fury Islands of Adventure Universal Studios Orlando



Mine Train Ocean Park Hong Kong









India's First True International Theme Experience...



Creative customization of International rides helped us develop numerous attractions at Imagica

Nitro



I for India



Save The Pirate



Zoobaloo



Deep Space



Salimgarh



Bump It Boats



Dare 2 Drop



Mr. India



Tubby Takes Off



Wagon O Wheel



Mambo Chai Chama Crazy Tea Cups



Alibaba & Chalis Chorr



Cinema 360 -Prince of the Dark Waters



Scream Machine



The Magical Carousel



Rajasaurus



Splash Ahoy



Bow Wow Show

Detective



Happy Wheels



Wrath Of Gods



Gold Rush Express



Humpty's Fall



An assortment of international level attractions at Imagica provide an Immersive Entertainment Experience













...Global Scale, Quality & Safety



- Spread over 132 acres with 25 rides at Imagica, 14 rides at Aquamagica & high capacity
- Surplus land to add 3-4 rides over the next 5 years including one major ride or attraction every two years

Global Scale

International Quality

- Themed rides customized to Indian sensibilities designed and supplied by international vendors
- "Nitro" largest roller coaster in India
- Best in class Master Plan, Design & Services to build high Safety
- Vendors compliant with international standards ASTM, European or EN Standard
- International safety certifications
- TUV SUD South Asia Pvt Ltd engaged to carry out inspection, testing and installation certification

World class design & safety



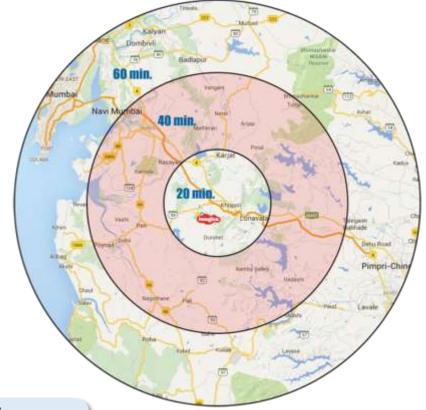




... Evolving into India's First Holiday Destination...



- Imagica has positioned itself as a tourist zone consisting of
 - Weekend hill retreats nearby Lonavala & Kandhala (20 mins away)
 - Connectivity to the Navi Mumbai Airport (25 mins away)
 - Pilgrim circuit as Ashtavinayak tourism, located in close proximity to
 Pali & Mahad Ganapati (30 mins away)
 - Also beach tourism in Alibaug, Kashid, Murud (Just 60 mins away)
- Proximity to Mumbai & Pune, 2 of the biggest city's of Maharashtra
- Connected via Mumbai-Pune Expressway





- Located on the Mumbai Pune Expressway
- 1-2 hours drive from Mumbai and from Pune
- Pick up and drop off service from designated locations in Mumbai and Pune



- Located 6 kms from Khopoli station, serviced regularly by the Mumbai suburban train services
- Free shuttle services to and from the Khopoli station at designated intervals



- Mumbai Airport at a distance of 79 kms
- Pune airport at a distance of 82 kms








...Conceptualized by Entertainment Entrepreneur...



- Conceptualized and launched 'Adlabs Imagica' and in-charge of overall business operations
- More than three decades of experience in the Indian media and entertainment business including theatrical exhibition business and the digital cinema business in India
- Founded Adlabs Films Limited which went public in January 2001
- Served as the Chairman of the National Film Development
 Corporation set up by the Government of India and the President
 of the Film and Television Producers Guild of India



Mr. Manmohan Shetty
Chairman & Managing Director

A Pioneer in film processing laboratory and production in India

A Pioneer in 'IMAX' & Multiplex Revolution in India

"

Thrive for Innovation & Thrill, he has conceptualized and launched ADLABS IMAGICA

Year 1978

Year 2001

Year 2013








An International Theme Destination in India



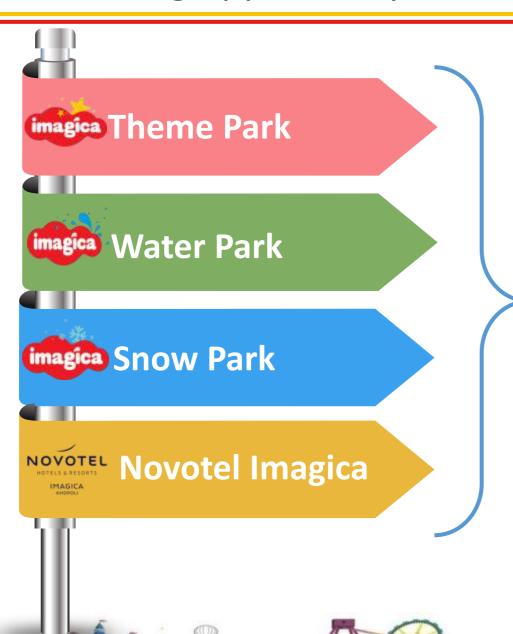


theme park - water park - snow park - hi



Integrated Theme Park Destination An exciting opportunity for India

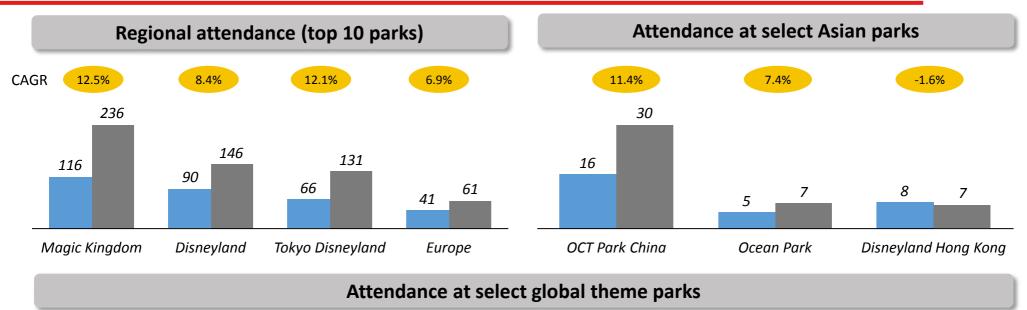


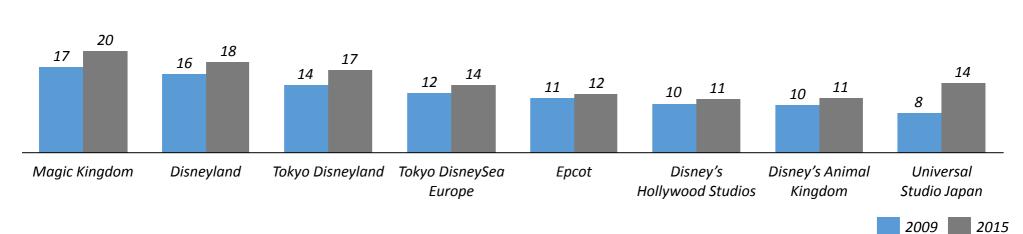


- Quality Theme Parks across globe have witnessed high footfalls and secular growth
- India lacks a High End family Entertainment Destination, Adlabs Imagica is a first and only such destination
- Burgeoning Indian middle class provide Favourable macroeconomic and demographic dynamics

Theme Parks – Secular Growth Story





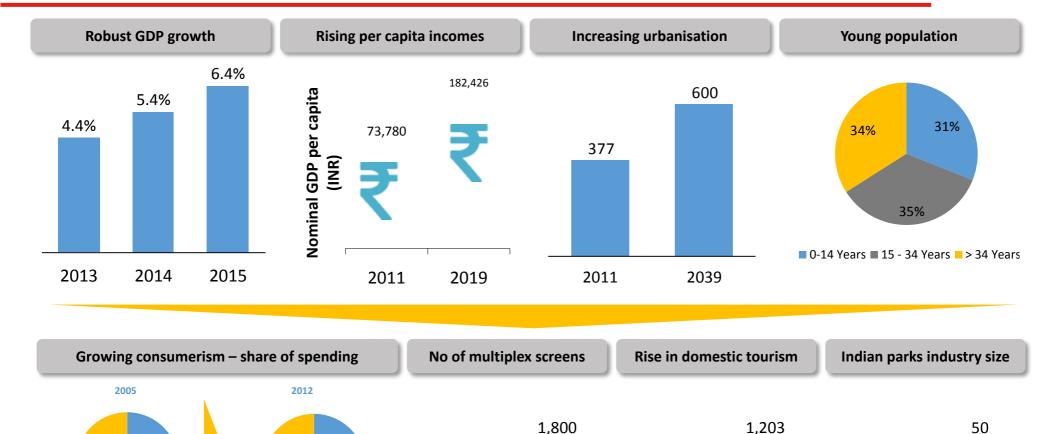


Large format parks have visitors in excess of 8-9 million per annum



Favourable macroeconomic and demographic dynamics in Indiaa





Staples Discretionary Consumer Services 2009 2014 2009 2014 Current Next Five Years

888

669

Source: India Brand Equity Foundation ('IBEF'), IHS, 2011 Census of India, IMaCS report, FICCI - KPMG report, India Tourism Statistics 2013, Corporate Catalyst Report on Tourism



54%





25

India lacks a High End family Entertainment Destination



	Consumer Options	Availability	Concepts	Average Cost
	Theatre	Yes	The Comedy Store, Prithvi Theatre, NCPA etc.	INR.800- INR.1,000 per person for 2-3 hours of entertainment
	Standard Amusement Parks	Yes	Essel World & Water Kingdom	INR.800-1,000/- with no major attractions and they lack scale and ambience
	Family Entertainment Destinations	Yes	Malls (Retail, Dining, Pubs, Cinema)	INR.1000/- onwards for a family
	Weekend Get away Destinations	Yes	Aamby Valley City, Lavasa, Kashid, Lonavala etc.	INR 3,000 onwards per day
7	Full Fledged Entertainment Destination with Theme park, Water park, Retail, Dining etc.	No	Non Existent	Towards the highest end of live entertainment value chain

Significant gap in market for World Class Live Entertainment Destinations in India

First mover advantage to AEL



Lack of

Entertainment
Destinations in
and around
Mumbai





Growth Drivers



Enhancing Footfalls

Huge Potential in Primary Catchment Area

- Mumbai-Pune & Peripheral area provide the largest and the best demographic of catchment population across all of India
- Enhancing customer base to mid-strata

Targeting Pan-India

- Marketed as Holiday Destination across India
- Tie-ups with various Travel & Tourism Intermediaries

New Attractions

- To add 3-4 rides & attractions over the next 5 years, including 1 major ride every 2 year
- Snow Park opened for guest in first week of April '16

Increasing
Entertainment
Options

New Holiday Destinations

Intend to set up integrated holiday destinations in other locations in India, either through parks owned and operated by us or through a partnership or a franchise model

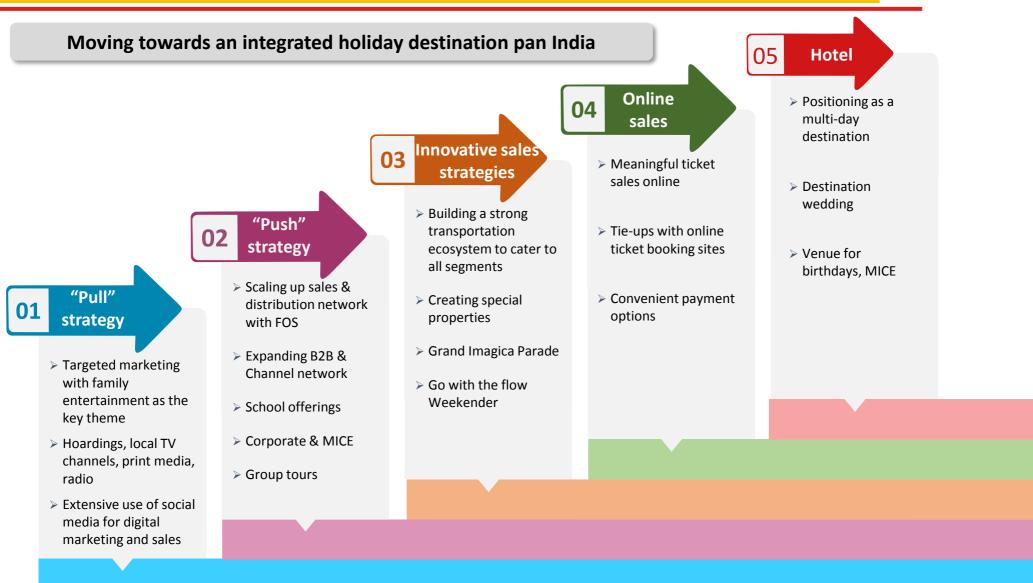






Multi pronged approach to increase visitors











Avenues to enhance non-ticketing revenues



Sponsorships and alliances

- Sponsorship and alliances with other brands
- Brand activation at the park

Food & Beverages

- Increase the per capita spend on F&B
 - Increase the number of meals
 - Adding beverage portfolio
- Promoting concepts like breakfast and dinner with characters
- Catering to evening events
















Merchandise and Intellectual property

- Licensing park characters
- Out of park sales on Imagica stores, website and other online portals
- Expanding product portfolio

Tie-up opportunities

- Snow Park
- Adventure-course tower
- Tie-ups on a revenue share basis





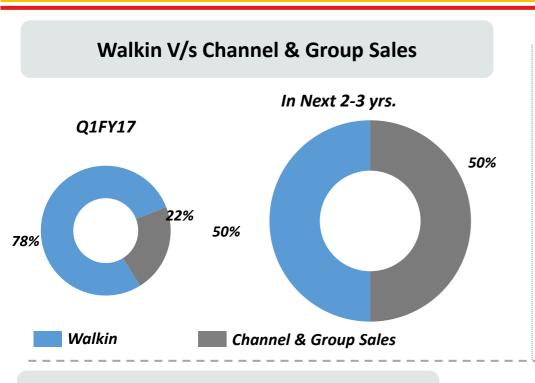


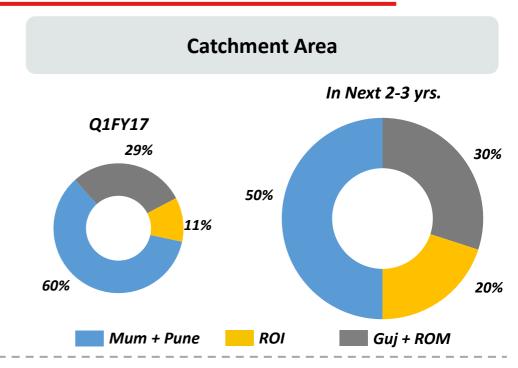


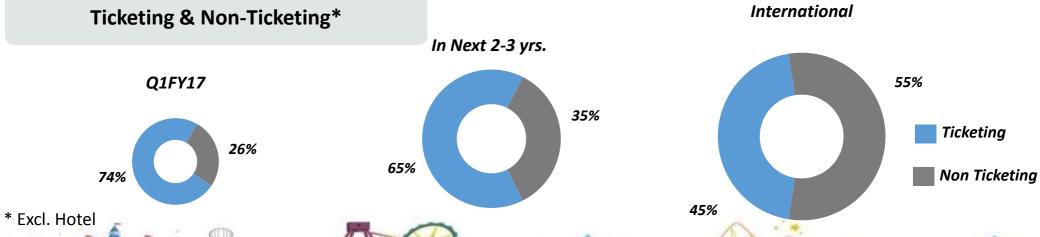


Growth Strategies



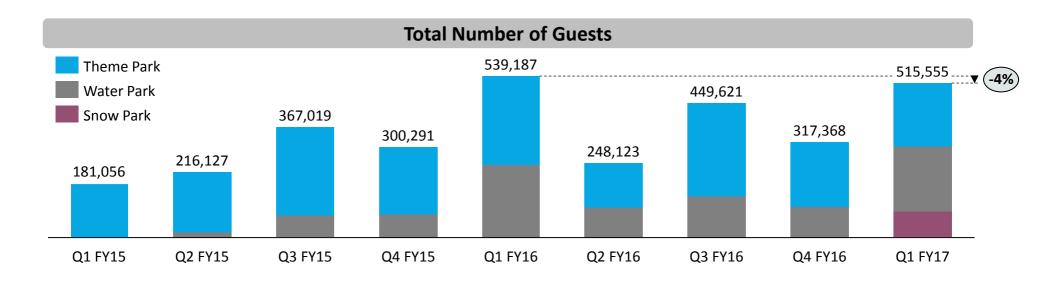


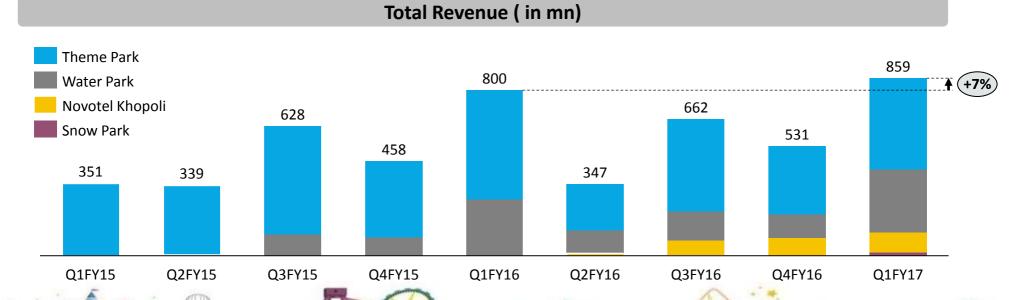




Growing Footfalls and Revenue



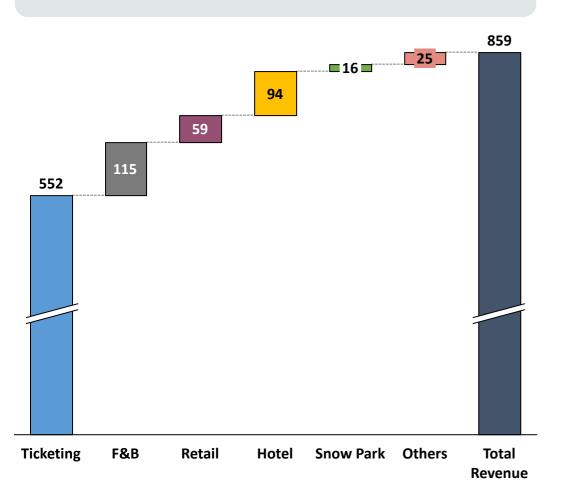




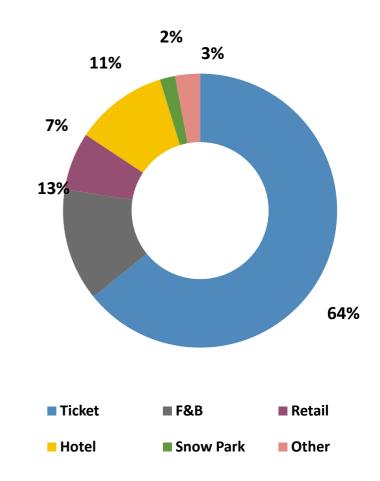
Revenue Break-up



Q1FY17 Revenue Build-up (Rs. mn)



Q1FY17 Revenue Break-up




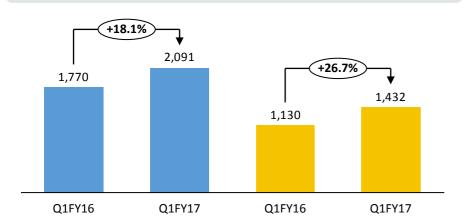




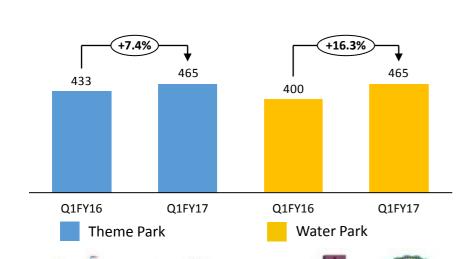
ARPU Break-Up



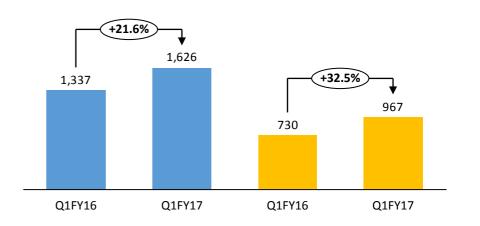




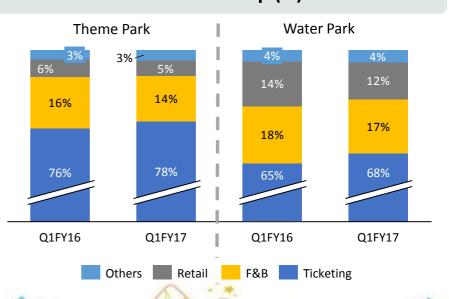
ARPU – Non Ticketing (Rs.)



ARPU - Ticketing (Rs.)



ARPU Break Up (%)



Medium Term Strategies



New Attraction at Adlabs Mumbai

- Adventure Park (Revenue sharing arrangement with no Capex). Expected to be operational in H2 FY17
- To add 3-4 rides over the next 5 years including one major ride or attraction every two years

Exploring Theme Parks

- Exploring Theme park project through a JV model with land owners in Hyderabad
- Exploring options in Delhi /NCR

Integrated Township project

New Attraction in Adlabs Mumbaj

Monetization of Real Estate - Khapoli

- Development of a township project at Adlabs
 Mumbai on the 170 acres of surplus land through a wholly owned subsidiary
- · Opportunity to generate high cash flow







Key Financial Highlights



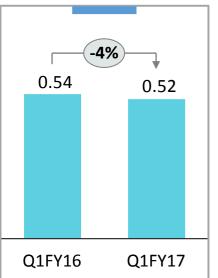




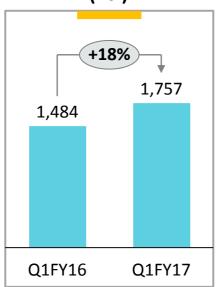




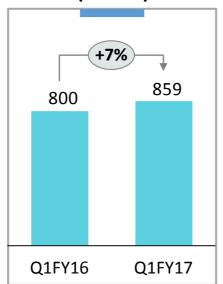
Footfall (mn)



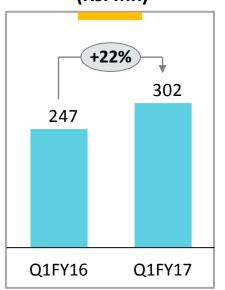
ARPU (Rs.)



Revenue (Rs. mn)



EBITDA (Rs. mn)









Management Commentary



- FY17 will be a stabilisation year, wherein all the products are functioning together for the first time
- The positioning of the business has been redefined over Q1 FY17
 - The premium positioning of the parks, as was envisaged while setting up the project, has been brought back in focus
 - The communication and branding strategy has been totally revamped to reflect the premium positioning of the park
 - The pricing has also been realigned keeping in mind the premium positioning and the price inelasticity of the product. The following steps have been taken in this regard:
 - · Ticket pricing has been moved to plus tax model
 - Low ARPU products such as Happy Tuesday, Wat-a-Wednesday, Lazy Sunday etc. have been discontinued
 - The focus is now on revenue maximisation and on driving ticketing and non-ticketing ARPU while maintaining footfalls







Management Commentary



- Revenue grew by 7% and EBITDA by 22% YoY in Q1 FY17
 - EBITDA Margin improved by 428 bps to 35.2%
- Overall ARPU grew by 18% yoy for Q1FY17
 - ARPU grew by 18% in Theme Park and 27% in Water Park
- Ticketing ARPU improved by 21% YoY
 - Consistent focus of management to improve pricing
 - Discontinuation of low ARPU products like 'Happy Tuesday', Wat-A-Wednesday, etc.
 - Ticket pricing moving towards plus tax model
- Non-catchment area including Gujarat contributes ~40% for Q1 FY17
- Since opening in April '16, our latest attraction Snow Park has received an over whelming response
 - Entertained ~88,000 guest in Q1 FY 17
- Average occupancy of ~88% at Novotel Imagica (NIK) with ARR of Rs. 10,000+ including F&B
 - Average ARR of Rs. 6,800+
 - Hosted 55+ corporates and 1 destination weddings







Recent Updates



Received Locational Clearance for developing a 'Special Township'

- Receives Locational Clearance for Special Township from Government of Maharashtra
- Approval comes under Special Township Policy 2006/ 2014 of the Government of Maharashtra
- Approval is for 88 acres of land out of the total surplus land and in process of obtaining approval for the balance surplus land as well

Launched Snow Park

- In Joint venture with Acme Entertainment at no Capex
- Revenue sharing model to provide operational efficiency
- Built over an area of 30,000 sq. ft.
- 100% natural snow
- Real snowfall & sub-zero temperatures as well as a 50 foot tall snow dome







Profitability Statement – Quarter



Particulars (Rs. mn)	Q1 FY17	Q1 FY16	YoY
Footfall* (Nos.)	515,555	539,187	-4%
Revenue	859.5	800.1	7%
Raw Material	80.7	74.8	8%
Advertisement, sales and marketing expenses	151.0	143.0	6%
Employee benefits expense	155.9	154.8	1%
Repairs and Maintenance	28.7	42.5	-32%
Power, fuel and water	48.0	41.8	15%
Other expenses	92.8	96.0	-3%
EBITDA	302.3	247.2	22%
EBITDA Margin	35.2%	30.9%	
Other Income	2.4	35.2	-93%
Depreciation	242.8	207.8	17%
Finance Cost	291.9	273.3	7%
Profit Before Tax	-230.0	-198.8	-
Tax	-37.7	-43.5	-
Profit after Tax	-192.3	-155.24	<u>-</u>

^{*} Excl. Hotel







Profitability Statement – Full Year



Particulars (Rs. mn)	FY16	FY15
Footfall* (Nos.)	1,554,199	1,064,492
Revenue	2,339.8	1,779.8
Raw Material	247.9	161.1
Advertisement, sales and marketing expenses	425.3	333.5
Employee benefits expense	595.4	479.1
Repairs and Maintenance	139.7	70.9
Power, fuel and water	165.1	134.2
Other expenses	365.3	395.8
EBITDA	401.2	205.2
EBITDA Margin	17.1%	11.5%
Other Income	166.8	18.3
Depreciation	877.1	797.5
Finance Cost	1,106.0	1,145.7
Profit Before Tax	-1,415.2	-1,719.6
Tax	-503.9	-648.0
Profit after Tax	-911.3	-1,071.6

^{*} Excl. Hotel







Balance Sheet



Rs. mn	Mar-16	Mar-15
Shareholder's Fund	6,160.2	7,094.6
Share Capital	799.0	799.0
Reserves & Surplus	5,361.2	6,295.7
Non-Current Liabilities	9,607.6	10,414.4
Long Term Borrowings	9,581.2	10,393.5
Long term provisions	26.4	20.9
Current Liabilities	1,117.8	2,531.1
Short Term Borrowings	461.9	840.0
Trade Payables	316.0	284.1
Other Current Liabilities	335.5	1,401.1
Short-term provisions	4.3	5.9
Total Equity & Liabilities	16,885.6	20,040.1

Rs. mn	Mar-16	Mar-15
Non-Current Assets	16,295.7	15,636.4
Fixed Assets	13,818.7	14,733.2
Non-Current Investments	1,061.7	4.2
Other Non-Current Assets	119.9	107.7
Deferred tax assets (net)	1,295.4	791.5
Current Assets	589.9	4,403.7
Inventories	123.7	105.2
Trade Receivables	37.9	58.9
Cash and Bank Balances	202.7	3,935.8
Short-term Loans and Advances	1.2	3.6
Other Current Assets	224.5	300.1
Total Assets	16,885.6	20,040.1





Positive Momentum





~4 mn

Achieved a milestone of entertaining ~4 mln guest since launch



14,128

Highest single day footfall of 14,128 at Imagica in December 2015



85%+

Avg. occupancy of ~88% at Novotel Imagica with ARR of Rs. 10,000+ in Q1FY17



40%+

Non-catchment including Gujarat activation has resulted in 40% contribution for Q1FY17



4,800+

Over 1,860 agents added since April 2015 Total Agents base over 4,800



5+

We have initiated marketing coverage beyond catchment through Television campaigns



2,70,000+

Mobile APP launched on Android & IOS. Current downloads over 2.7 lakh



20%+

Digital Sales as % to overall ticket sales



~20%

Repeat Footfalls More than 1 time visit: 16% More than 2 times visit: 4%





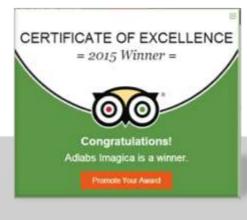




Awards & Recognitions









- OTM Award for Excellence
 - Most Promising New Destination Award, 2015
- Voted among the Top 10 Amusement parks in Asia
- Tripadvisor's Traveller's Choice Award 2015
- Tripadvisor's Certificate of Excellence 2015
- TRA Research
 - India's Most Attractive Brands 2015 Entertainment category
- IAAPI Awards 2016
 - Print Media Winner
 - Electronic Media TV Channel Winner

- Hotel Investment Conference South East Asia
 - Novotel Imagica Khopoli Awarded the Best New Hotel of the Year – "Upper Mid Scale Segment"
- Imagica gets ISO certified for Integrated Management Systems by Bureau Of Indian Standards (BIS)
 - Quality Management System- IS/ISO 9001:2008
 - Environmental Management System-IS /ISO 14001:2004
 - Occupational Health and Safety Management system IS 18001:2007



For further information, please contact:

Company:	Investor Relations Advisors :
Adlabs Entertainment Ltd. CIN: L92490MH2010PLC199925	Strategic Growth Advisors Pvt. Ltd. CIN: U74140MH2010PTC204285
Mr. Rajesh Kalro rajesh.kalro@adlabsentertainment.com	Mr. Jigar Kavaiya / Mr. Ayush Jain kjigar@sgapl.net / jayush@sgapl.net +91-9920602034 / +91-9769710778
www.adlabsimagica.com	www.sgapl.net





